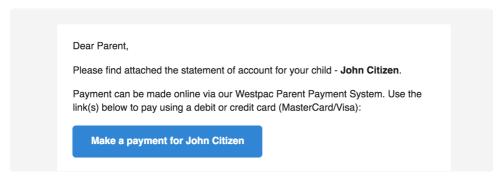


Statements of Account - Online Payment Guide

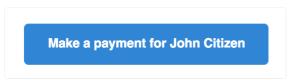
Morisset High School will be sending student statements of account & payment reminders directly to parents/caregivers via email using a system called School Bytes. These statements include a link to make secure payment online through the Westpac Parent Online Payment (POP) system (Visa & Mastercard credit/debit cards accepted).

To make an online payment for your child(ren)'s school contributions, please follow the steps below:

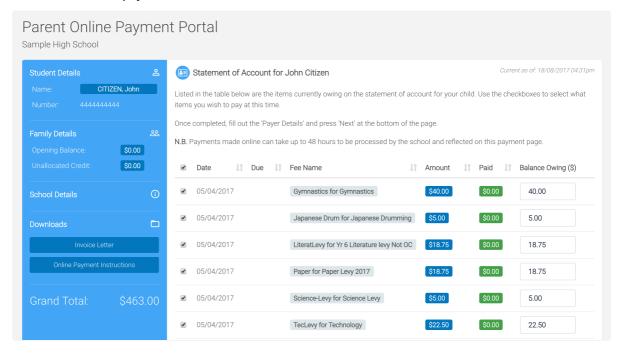
1. You will receive an email from the following email address (noreply@mail.schoolbytes.education) with the subject 'Student Statement of Account' or 'Payment Request'.



2. To make an online credit card payment, click the secure payment button in the email.



3. Once this button is clicked, you will be taken to a webpage on www.parentpayments.com.au. On this page, you will see a list of all currently outstanding items for your child. By default, all items are selected/ticked for payment.



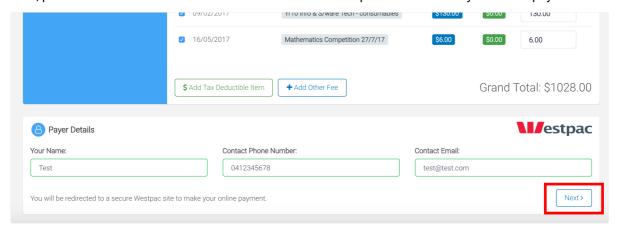
4. If you wish to change the amount you would like to pay for an item, enter the desired amount in the number field under the 'Balance Owing' column.

To not pay for a certain item, untick the checkbox in the left-hand column of the table next to the item you wish to remove.

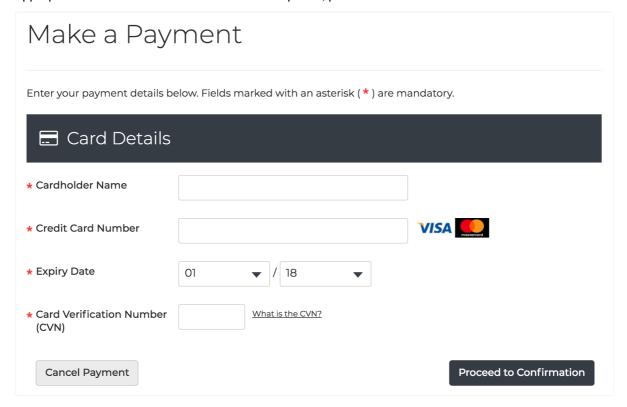


5. Once you have selected what items you wish to pay, enter **your** name, phone number and email address under **'Payer Details'**. This allows the school to identify which parent/caregiver is making the payment.

Now, press the 'Next' button to be redirected to a secure Westpac site to finalise your online payment.



6. Once redirected to Westpac, you will see the following screen. Enter your credit card details into the appropriate text fields on this screen. Once completed, press the 'Proceed to Confirmation' button.



IF YOU REALISE YOU HAVE MADE A MISTAKE IN SELECTING WHAT ITEMS YOU WISH TO PAY ON THE PREVIOUS PAYMENT PORTAL SCREEN, PLEASE CLICK THE 'Cancel Payment' BUTTON.

7. You will then see a payment summary screen where you can confirm your details. When ready, press the button at the bottom of the page to confirm and make your online payment.

NOTE: To pay for another child in the family, return to the original email you received and click the payment button with the other child's name on it.

The payment button/link located within the email remains active for 12 months. This means that at any point within this time period you can use this link to see what items are currently owing for your family.

For information relating to the security & privacy of this service, please refer to the following webpage: https://education.nsw.gov.au/content/dam/main-education/public-schools/going-to-a-public-schools/going-to-a-public-school/media/documents/School-Bytes-Student-Privacy-Information.pdf